

City of Oakland ShotSpotter Report July 2018

ShotSpotter Data

Incident Type	July	June	% Change	July 2017
Total Incidents Captured	283	315	-10%	194
Multiple Gunshots	193	190	2%	144
Single Gunshots	62	90	-31%	20
Possible Gunshots	28	35	-20%	30

Reported Incidents

Incident Type	July	June	% Change
Monthly Homicide Count	9	7	29%
Assault with a Deadly Weapon –	37	30	23%
Firearm			
Gunshot Calls to Dispatch	271	274	-1%
(Citywide)			

^{*}Gunshot calls may account more than once for the same incident

Beat Activity

Bureau of Field Operations 1

Beat	Count								
01X	0	05Y	0	11X	1	15X	2	19X	2
02X	4	06X	6	12X	2	16X	0	20X	5
02Y	13	07X	7	12Y	0	16Y	0	21X	8
03X	1	08X	0	13X	0	17X	0	21Y	11
03Y	1	09X	0	13Y	0	17Y	0	22X	0
04X	5	10X	1	14X	2	18X	7	22Y	0
05X	6	10Y	2	14Y	0	18Y	5		

Bureau of Field Operations 2

Beat	Count	Beat	Count	Beat	Count	Beat	Count
23X	7	27X	13	31Y	0	35Y	0
24X	10	27Y	22	31Z	0		
24Y	8	28X	2	32X	13		
25X	1	29X	10	32Y	0		
25Y	0	30X	39	33X	28		
26X	2	30Y	5	34X	15		
26Y	12	31X	0	35X	5		

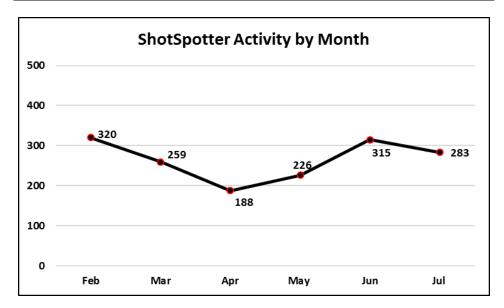
^{*} ShotSpotter coverage is not citywide; gunshot calls for service are citywide

These statistics are drawn from the Oakland Police Dept. database. They are unaudited and not used to figure the crime numbers reported to the FBI's Uniform Crime Reporting (UCR) program. This report is run by the date the crimes occurred. Statistics can be affected by late reporting, the geocoding process, or the reclassification or unfounding of crimes. Because crime reporting and data entry can run behind, all crimes may not be recorded.

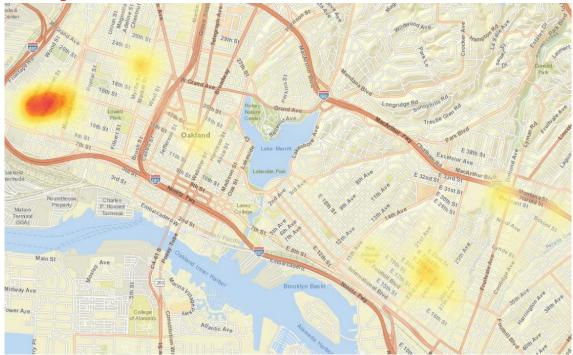
^{**} More than one sensor can pick up a single incident

Incidents by Day of Week and Time of Day

DOW	Count	Time of Day	Count
Sunday	53	0000-0259	89
Monday	40	0300-0559	39
Tuesday	32	0600-0859	3
Wednesday	30	0900-1159	6
Thursday	36	1200-1459	12
Friday	31	1500-1759	10
Saturday	61	1800-2059	21
Blank		2100-2359	103

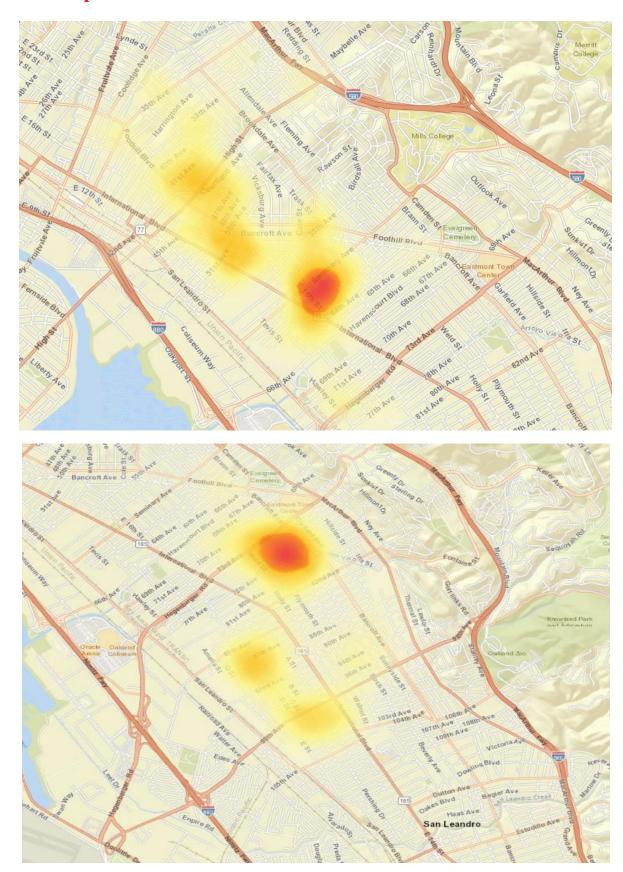


BFO 1 ShotSpotter Incidents



These statistics are drawn from the Oakland Police Dept. database. They are unaudited and not used to figure the crime numbers reported to the FBI's Uniform Crime Reporting (UCR) program. This report is run by the date the crimes occurred. Statistics can be affected by late reporting, the geocoding process, or the reclassification or unfounding of crimes. Because crime reporting and data entry can run behind, all crimes may not be recorded.

BFO 2 ShotSpotter Incidents



These statistics are drawn from the Oakland Police Dept. database. They are unaudited and not used to figure the crime numbers reported to the FBI's Uniform Crime Reporting (UCR) program. This report is run by the date the crimes occurred. Statistics can be affected by late reporting, the geocoding process, or the reclassification or unfounding of crimes. Because crime reporting and data entry can run behind, all crimes may not be recorded.